GR Series

GR 1.2 | GR 1.3

Single Hopper



Grinder shown is GR 1.3. Model GR 1.2 also available.

The GR 1 single hopper coffee grinder is portion controlled so you grind only the amount you need. Grind a small, medium or large batch with the touch of a button. The GR 1's powerful .5 Hp motor and precision slice grinding discs help deliver uniform grind profiles. Grind directly into the brew basket to make grinding and brewing coffee quick and easy.



Control Panel is programmable and serviceable from the front.



Hopper has a generous 6.8 kg capacity, which means less time filling it.



Grinder Platform holds all FETCO® XTS™ and 5000 series brew baskets. Grind directly into filter paper for larger models.



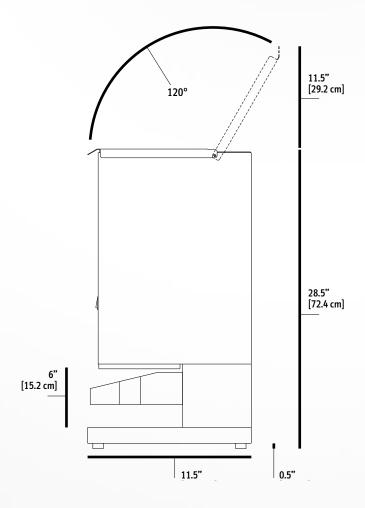
† Electrical Configuration

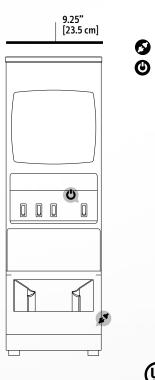
Configuration Code	Motor Power	Voltage	Phase	Wires	KW	Electrical	Max Amp	Hopper Capacity	Grind Rate (Medium)
						Connection	Draw	Pounds [Kilos]	Ounces[Grams]/Minute
NORTH AMERICA									
G01012	0.5Hp	120	1	2+G	0.37	Cord and plug	5.7	1x15 [6.8]	18 [510]
G01013	0.5Hp	120	1	2+G	0.37	Cord and plug	5.7	1x15 [6.8]	18 [510]
INTERNATIONAL									
G01022	0.5Hp	200-240	1	2+G	0.37	Cord only	2.9	1x15 [6.8]	18 [510]
G01023	0.5Hp	200-240	1	2+G	0.37	Cord only	2.9	1x15 [6.8]	18 [510]

Brew basket sold separately.


Measurements

28½" [72.4 cm]	91/4" [23.5 cm]	11½" [29.2 cm]	50 lbs [22.7 kg]	65 lbs [29.5 kg]	31" x 12" x 19" [78.7 x 30.5 x 48.3 cm]
Height	Width	Depth	Empty Weight	Shipping Weight	Shipping Dimensions:









Brew Basket Scoop - 16" x 6"

A088





com

international@fetco.com

847.719.3000



847.719.3001



Food Equipment Technologies Company 600 Rose Road Lake Zurich, IL 60047-0429 USA